MARYLAND FAMILY NETWORK

Maryland Child Care Resource Network

Child Care Demographics

Maryland Report

Maryland is the center of the Boston-Atlanta corridor on the Atlantic Seaboard. The State borders Washington, D.C., the nation's capital. Among the 50 states, Maryland ranks 42nd in size and 19th in population. Its median household income is the highest in the U.S. Approximately 90% of Maryland's 5.8 million residents live in the Baltimore-Washington corridor.

Named one of the Top Ten states for child care for six consecutive years by *Working Mother* magazine, Maryland continues to receive excellent marks for the quality and safety of its child care and for its commitment to improving child care.

Source: Maryland Department of Business and Economic Development (DBED) 2013.

Maryland Family Network, Inc. (MFN), as operator of the Statewide Child Care Resource Network, has prepared the Child Care Demographics Maryland Report series for those interested in child care trends across the state. The series includes reports for the State, for each of Maryland's 23 counties and the City of Baltimore.

This publication was produced as a work for hire for the benefit of, and with funds from, the Maryland State Department of Education.

Number of Maryland Children under 12 with Mothers in the Work Force¹

754,385– 78.9%² of total 2013 child population under 12 (956,128).

¹Source: MFN/LOCATE: Child Care. ²Percent based on 2010 census data. Total population number based on GeoLytics, Inc. report, 2013.

Frequently Requested Child Care Information

Child Population 2010

Age Group	Number in age group	
0-1	143,558	
2-4	220,930	
5-9	366,868	
10-11	151,023	
Total	882,379	

Source: Maryland Department of Planning (MDP), 2010 Census Summary File 1.

Child Care Costs as Compared to Other Major Household Expenses

County	Estimated Child Care Cost ¹	Median Family Income ²	%of Median Income Spent On Child Care	Child Care Cost Ranked w/Other Major Household Exp ³
Allegany	\$11,512	\$ 53,904	21.4%	2
Anne Arundel	\$20,836	\$104,130	20.2%	3
Baltimore County	\$18,321	\$ 85,981	21.3%	3
Calvert	\$17,723	\$106,940	16.6%	3
Caroline	\$12,729	\$ 69,652	18.3%	3
Carroll	\$18,918	\$ 99,595	19.0%	3
Cecil	\$15,570	\$ 79,870	19.5%	3
Charles	\$18,269	\$101,762	18.0%	3
Dorchester	\$11,436	\$ 58,849	19.4%	2
Frederick	\$20,103	\$101,691	19.8%	3
Garrett	\$ 9,499	\$ 57,368	16.6%	4
Harford	\$19,300	\$ 92,818	20.8%	3
Howard	\$24,337	\$128,619	18.9%	3
Kent	\$13,113	\$ 65,386	20.1%	3
Montgomery	\$25,290	\$125,175	20.2%	3
Prince George's	\$18,430	\$ 89,357	20.7%	3
Queen Anne's	\$17,084	\$ 95,734	17.8%	3
St. Mary's	\$17,600	\$ 95,305	18.5%	3
Somerset	\$11,959	\$ 51,822	23.1%	2
Talbot	\$15,534	\$ 83,100	18.7%	3
Washington	\$13,573	\$ 69,509	19.5%	3
Wicomico	\$13,456	\$ 65,639	20.5%	3
Worcester	\$13,191	\$ 72,390	18.2%	3
Baltimore City	\$16,460	\$ 56,966	28.9%	2

NOTE: Child Care and other household expenses are based on a family of 4 that included a couple and two children ages 1-2 and 3-5 years. The household expenses considered include housing, income taxes, and food. ¹Combined average of full-time care for an infant in a family child care home and a preschooler in a child care center (LOCATE, 2013). ²Current income as shown in Geolytics report date Oct 2013. This data cannot be compared to previous data. ³Housing costs based on U.S. Bureau of the Census 2010 median selected owner costs with a mortgage; included mortgage, taxes, insurance and utilities. Taxes based on maximum federal, state, and local income taxes, Medicare, and FICA taxes per IRS and Maryland Office of the Comptroller (2013). Taxes do not reflect Earned Income Credit.

Maryland

Population Information

Child Population¹

	2000	2010
0-3 years	209,218	217,560
3-4 years	144,175	146,928
5 years	74,546	72,700
6-9 years	316,772	294,168
10-11 years	162,481	151,023
Total	907,192	882,379

Source: U.S. Bureau of the Census, 2000, 2010.

Female Population (selected ages)

Age Group	2000	2010
20-24	157,643	193,775
25-29	176,396	199,325
30-34	209,334	189,215
Total	543,373	582,315

Source: U.S. Bureau of the Census, 2000, 2010.

Work Force Information Total Population Ages 16+ in Work Force

	Maryland
2010	
Female	1,570,193
Male	1,623,215
2000	
Female	1,351,034
Male	1,418,491
Change	
Female	16.2% (+)
Male	14.4% (+)

Source: U.S. Bureau of the Census, 2000, 2010 American Community Survey (ACS).

Females (16+) with Children

Age Group	2000	2010	Change
Total females (16+) with children under 6	160,214	419,077	N/A*
Total females (16+) with children under 6 in the work force	112,065	N/A*	N/A*
Total females (16+) with children 6-17	383,095	865,139	N/A*
Total females (16+) with children 6-17 in the work force	304,898	N/A*	N/A*

Total Population

	Maryland
2010	5,773,552
2000	5,296,486
1995	5,046,079
1990	4,780,753
1980	4,216,975

Source: U.S. Bureau of the Census, 2010, 2000, 1990, 1980.

Male Population (selected ages)

Age Group	2000	2010
20-24	156,486	199,923
25-29	166,474	194,223
30-34	196,317	179,279
Total	519,277	573,425

Source: U.S. Bureau of the Census, 2000, 2010.

Households

	2000	2010
Total household population	5,162,430	5,635,177
Total # of households	1,980,859	2,156,411
Average household size	2.61	2.61

Source: U.S. Bureau of the Census, 2000, 2010.

Source: U.S. Bureau of the Census, 2010 ACS.

* Comparable data not available for 2010 census.

Census Information

Families and Poverty

	2000	%	2010	%	%Change
All Families	1,359,318	100%	1,447,002	100%	6.5%(+)
Families Belov Poverty Level		6.1%	95,502	6.6%	14.7%(+)
All Families w/Children Under 6**	150,011	N/A*	144,836		N/A*
Families w/Children Under 5 Belo		NI/A *	N/A *	10.6%	N/A *
Poverty Level	30,328	N/A*	N/A^	10.6%	N/A*
All Families w/Children Under 18	662,172	100%	651,028	100%	1.7%(-)
Families w/Children Under 18 Belo Poverty Level		9.7%	67,056	10.3%	4.7%(+)
Source: U.S. Bureau of the Census, 2000, 2010. Prepared by MDP.					

Children and Poverty 2000 % 2010 % %Change **Total Related** Children Under 18 1,194,489 100% 1,170,334 100% 2.0%(-) **Total Children** Under 18 Below Poverty Level 141,877 11.9% 148,632 12.7% 4.8%(+) **Total Children** Under 5 Below Poverty Level 40,331 13.3% N/A* 15.4% N/A* **Total Children** 5-17 Below Poverty Level 101,546 11.4% N/A* 11.7% N/A*

Source: U.S. Bureau of the Census, 2000, 2010. Prepared by MDP. *Comparable data not available from 2010 Census.

*Comparable data not available from 2010 Census.

Educational Attainment

	Maryland	% Adult pop. over 25 Yrs
High School Grad or		
Higher	3,410,847	88.1%
Bachelor's		
Degree or Higher	1,396,843	36.1%

Source: U.S. Bureau of the Census, 2010 ACS.

Families

Maryland	d Total	Total # of All Families With Related Children Under Age 6	Total # of All Families With Related Children Under Age 18
2000	1,359,318	150,011	662,172
2010	1,447,002	170,870	728,045
Change	6.5%(+)	13.9%(+)	9.9%(+)

Source: U.S. Bureau of the Census, 2000, 2010. Prepared by MDP.

Maryland

Income, Unemployment and Housing Information

Annual Wage Rate Information

Public School Teacher Salary Average (MD)	\$64,248
Nonpublic School Teacher Average (Maryland)	\$52,096
Family Child Care Provider (Maryland)	\$31,388
Child Care Center Director (Maryland)	\$38,997
Center Senior Staff/Teacher (Maryland)	\$26,172
Center Aide (Maryland)	\$18,096

Sources: MSDE, Oct 2012; Association of Independent Maryland Schools (AIMS), 2013-14 school year, and MFN's 2013 Statewide Survey of Family Child Care Providers and Child Care Centers.

Family Income

\$83,137

Median Household Income ¹	
Maryland	\$71,294

	Percent Households
Distribution	Maryland
under \$25,000	15.9%
\$25,000 - \$49,999	18.7%
\$50,000 - \$74,999	17.8%
\$75,000+	47.6%

Source: ¹Brief Economic Facts of Maryland Department of Business and Economic Development, 2013. Data is not directly comparable to 2010 or earlier reports. NOTE: Percentages may not total 100% because of rounding.

Average Weekly Cost of Full-time Child Care

Maryland		
-	Family Child Care Programs	Child Care Centers
0-23 months	\$ 181.69	\$257.83
2-4 years	\$ 153.84	\$184.04
5 years ¹	\$ 142.55	\$175.07
School Age Full ²	\$ 133.55	\$159.84
School Age B/A ³	\$ 92.10	\$103.91

Source: MFN/LOCATE: Child Care, 7/13.

¹Average cost of full time care for a 5 year old. Defined as child being in full time child care or being in kindergarten and out-of-school child care, i.e., holidays, school closures and summers. ²Average cost of full time care for a 6+ school age child (out-of-school child care, i.e., holidays, school closures and summers). ³Average cost of before and after school child care.

Unemployment Rate

Maryland	
1996	4.9%
1997	4.7%
1998	4.3%
1999	3.3%
2000	3.4%
2001	4.0%
2002	3.9%
2003	4.1%
2004	3.9%
2005	3.9%
2006	3.7%
2007	3.6%
2008	4.5%
2009	7.1%
2010	7.3%
2011	7.2%
2012	6.5%
2013	6.2%

Source: Maryland Department of Labor, Licensing and Regulation (DLLR), Sept 2013.

Housing Information

	Maryland
Owner-Occupied housing	1,426,267 (67%)
Renter-Occupied housing	701,172 (33%)

Note: Percentage is based on total occupied housing units.

	Maryland
Mean value of Owner-	
Occupied Housing	\$301,400
Median Selected Monthly	
Owner Costs With a Mortgage	\$2,016
Median Gross Residential	
Monthly Rent	\$1,131

Source: U.S. Bureau of the Census, 2010 ACS.

Supply of Regulated Early Childhood Programs and Education

Children's Programs by Type with Capacity/ Enrollment

	# of	
Pro	ograms	Capacity
Family Child Care Providers	7,332	55,039
*OCC Licensed Group Programs	2,709	163,032
8-12 Hour Child Care Centers	1,583	103,485
Infant/Toddler	837	11,132
Part-Day	366	N/A
Before/after School (School & Center-Based)	1,772	N/A
Employer-Sponsored Centers	70	5,751
Youth Camps	714	N/A
Nursery Schools	607	N/A
Kindergarten	291	N/A
**Head Start	230	enrollment: 10,600

***Public Pre-Kindergarten Sites 590

*Note: Numbers do not total because facilities may have more than one type of program. Unless otherwise indicated, all programs are privately funded. ** Federally funded programs which include Head Start, Early Head Start and Home-based Head Start. ***State funded.

Source: MFN/LOCATE Child Care, 7/13; Maryland State Department of Education; Department of Health and Mental Hygiene.

Education

Public and Private Schools (Elementary and Middle)

	Public	Private
Elementary Schools	790	80
Middle Schools	218	14
Combined	93	404

Elementary School Enrollment

	Public	Private
Pre-Kindergarten	29,671	30,216
Kindergarten	66,896	8,111
Grades 1 - 6	332,048	43,680
Total	428,615	82,007

Source: MSDE, 2012-13 school year. Enrollment figures are for September 30, 2012. Private schools include MSDE approved schools and those operated by a tax-exempt religious organization which hold a letter of exemption from approval in accordance with State law.

Density of Family Providers and Center Programs by Jurisdiction

The following chart shows the number of registered family child care providers and licensed full-day child care centers in Maryland as of July 1, 2013.

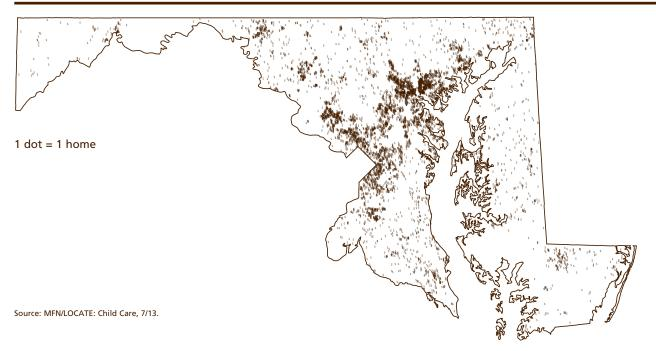
Jurisdiction	Family	8-12 Hour		r
	Providers	Capacity	Centers	Capacity
Allegany	68	521	18	1,234
Anne Arundel	623	4,704	103	8,117
Baltimore	1,016	7,561	207	13,485
Calvert	150	1,122	34	1,758
Caroline	100	741	6	277
Carroll	189	1,396	47	3,471
Cecil	135	1,022	21	1,172
Charles	259	1,924	43	2,899
Dorchester	48	372	11	285
Frederick	377	2,756	56	4,732
Garrett	22	162	12	445
Harford	363	2,711	39	3,491
Howard	412	3,049	87	7,526
Kent	20	151	4	138
Montgomery	971	7,253	276	19,726
Prince George's	955	7,377	281	16,451
Queen Anne's	102	707	7	569
St. Mary's	230	1,682	25	1,284
Somerset	33	253	9	344
Talbot	56	428	11	739
Washington	244	1,863	26	2,408
Wicomico	136	1,019	30	2,111
Worcester	36	275	12	566
Baltimore City	787	5,990	218	10,257
Totals	7,332	55,039	1,583	103,066

Source: MFN/LOCATE: Child Care, 7/13.

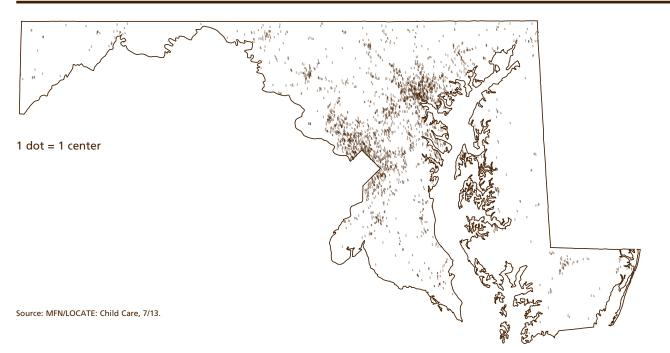
Maryland

Supply of Regulated Child Care

Density of Regulated Family Child Care Homes in Maryland



Density of Licensed 8-12 Hour Child Care Centers in Maryland



Maryland

Demographics

Supply of Regulated Child Care

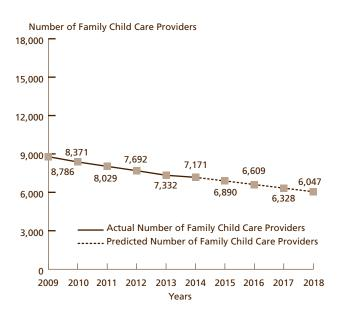


Number of Children 0-5 Years Per Regulated Child Care Space by Census Tract

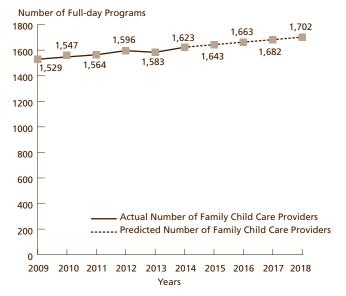
This map is based on census tracts defined by the U.S. Bureau of the Census. It does not accurately delineate land/water boundaries in some census tracts. Sources: U.S. Bureau of the Census. 2010. MFN/LOCATE: Child Care. 7/13.

Past and Anticipated Growth Patterns for Family/Center Providers

Family Child Care Providers in Maryland 2009-2018



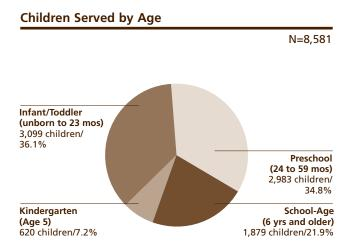
Center-based Programs in Maryland 2009-2018 Full-day (8 to 12 hours)



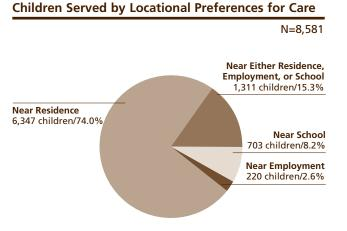
These predictions were generated with the use of the Multiple Regression Analysis and Forecasting template. The predictions generated by the Model do not reflect the effects of current changes to social programs affecting child care. Source: MFN/LOCATE: Child Care, 7/13.

Maryland

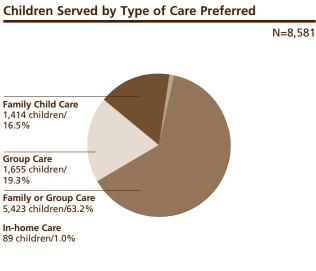
Demand for Child Care



Source: LOCATE: Child Care at Maryland Family Network, Baltimore (7/1/12-6/30/13). NOTE: Percentages may not total 100% because of rounding.

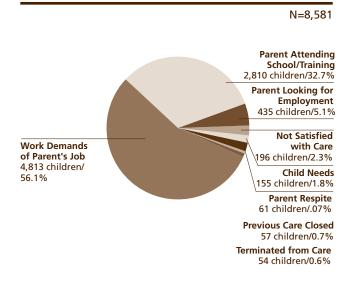


Source: LOCATE: Child Care at Maryland Family Network, Baltimore (7/1/12-6/30/13). NOTE: Percentages may not total 100% because of rounding.



Source: LOCATE: Child Care at Maryland Family Network, Baltimore (7/1/12-6/30/13). NOTE: Percentages may not total 100% because of rounding.

Reason Child Care is Needed



Source: LOCATE: Child Care at Maryland Family Network, Baltimore (7/1/12-6/30/13). NOTE: Percentages may not total 100% because of rounding.

Maryland

Demographics

Demand for Child Care

Number of Children Served by LOCATE: Child Care 8,581 children (7/1/12-6/30/13)

Full-time or Part-time Care Needs of Children Served N=8,581

Full-time: 5,746 children (67.0%)	
Part-time: 2,720 children (31.7%)	
Other*: 115 children (1.3%)	

* Includes requests for sick, backup and temporary care. Source: LOCATE: Child Care at Maryland Family Network, Baltimore (7/1/12-6/30/13). NOTE: Percentages may not total 100% because of rounding.

Child Care Subsidy Program (formerly POC)

LOCATE Calls received from parents with children eligible for or receiving Purchase of Care Subsidy 5,478 (63.8%)

Note: The Child Care Subsidy is a statewide subsidy program funded with federal and state dollars and administered by the Maryland State Department of Education through the local Department of Social Services. The Working Parents Assistance Program is a separate county-wide child care

subsidy program funded and administered by Montgomery County Government for eligible working families.

Source: LOCATE: Child Care at Maryland Family Network, Baltimore (7/1/12-6/30/13).

Major Reasons Parents Could Not Find Child Care in Maryland

Reason	Count
Cost	259
Combination of ages	115
Schedule	106
No vacancies for infant	75
Other	74
Location	39
Transportation/Escort	33
Quality of care	26
Special needs	23
No vacancies for school age	17
No vacancies for Head Start/EHS	15
No accredited/credentialed care available	8
No part time	5
No vacancies for preschool	4

Source: LOCATE: Child Care at Maryland Family Network, Baltimore (7/1/12-6/30/13).

Major Factors Important to Parents Who Found Child Care in Maryland

Reason	Count
Proximity to home, school, work	953
Environment	744
Cost	554
Program	509
Hours of operation/part time	263
Caregiver	258
Only program/provider with vacancy	205
Escort	200
Nearby transportation	137

Source: LOCATE: Child Care at Maryland Family Network, Baltimore (7/1/12-6/30/13).

Supply of Child Care

Child Care Subsidy Program

Family Child Care Providers willing to care for CCS children in Maryland

5,675 (77.4% of total family child care providers)

Child Care Centers willing to care for CCS children in Maryland

1,202 (75.9% of total child care centers)

Source: LOCATE: Child Care at Maryland Family Network, Baltimore (7/1/12-6/30/13).

Maryland FY14 Projected Allocation \$74,985,288 = 17,475 full-time children

Source: Maryland State Department of Education, Office of Child Care.

Special Needs Child Care

Family providers who serve/have served children with special needs

4,355 (59.4% of total family child care providers in Maryland)

Centers who serve/have served children with special needs

1,089 (68.8% of total child care centers in Maryland)

Source: LOCATE: Child Care at Maryland Family Network, Baltimore (7/1/12-6/30/13).

Maryland

Definitions

Before/After-School Care: School-Age child care offers care to children enrolled in Kindergarten or above. Care is provided before and/or after school and during school holidays/vacations. Programs are licensed by the Office of Child Care. Programs may operate from a school building or other licensed facility.

Census of Population and Housing: There are two versions of the 2000 Census questionnaire: a short form which asks a limited number of population and housing questions of all households, and a long form questionnaire which asks additional social and economic questions of a sample of all households. The data contained in the Census Summary Tape File 1 A (STF 1 A) are based on the questions which were asked of all persons, while the data from the Census Summary Tape File 3A (STF 3A) are based on the sample questionnaire. The user should note that data obtained from a sample are subject to sampling variability, and that there are limitations to many of these data.

Child Care: The care or supervision of a child when the child's parent has given the child's care over to another for some portion of a 24-hour-day as a supplement to the parent's primary care of the child. (OCC)

Child Care Center: Child care provided in a facility that, for part or all of the day, provides care to children in the absence of the parent. Centers are licensed by the Office of Child Care.

Child Care Subsidy Program (formerly POC): Provides financial assistance to eligible families in securing care for their children in registered family child care homes or licensed child care centers while parents/guardians are attending school, working, or in job training.

Children with Special Needs: Children who, because of a disability or other special educational, developmental, physical, emotional, behavioral, or medical condition, require additional care, or whose activities are restricted by a certain condition. (OCC)

Current Median Family Income: Current median family income is the value shown in a Geolytics report dated Oct 2013.

Current Population Estimates: Current population estimates are based on GeoLytics, Inc. Reports.

Educational Attainment: The highest level of school completed or the highest degree received. Educational attainment figures were used for persons over 25 years of age. (U.S. Bureau of the Census)

Employer-Sponsored Centers: A child care center located on-site or off-site which is sponsored by a corporation, business, or other employer. Employees are given priority for enrollment slots.

Family Child Care: The care given to a child younger than 13 years old or to a developmentally disabled person younger than 21 years old, in place of parental care for less than 24 hours a day, in a residence other than the child's residence and for which the provider is paid. Regulations allow a family child care provider to care for as many as eight children at any time. (OCC)

Family Household Income: Family includes a householder and one or more persons living in the same household who are related to the householder by birth, marriage, or adoption. A household can contain only one family for purposes of census tabulations. Information on money income received in the calendar year 1999 was requested from persons 15 years and over. (U.S. Bureau of the Census)

Head Start: Project Head Start provides comprehensive developmental services for children from low-income families. Head Start is comprised of four components including Education, Health, Parent Involvement, and Social Services. Head Start Centers serve children from age 3 to school entry age from income eligible families.

Infant/Toddler: In the State of Maryland, "infant" means a child under 18 months old. "Toddler" means a child 18 months old or older but younger than 2 years old. (OCC) MFN reports "infant" as a child birth through 23 months of age.

Kindergarten: An instructional program for children who are 5 years old by September 1st of each academic year. Programs may be operated by a private or public school. Kindergarten is the year of school which precedes entrance to first grade.

The National Child Care Survey 1990: (NCCS) contains information on demand and parental preferences for care based on a nationally representative sample of families with children younger than age 13. The NCCS examined the type of care and education (excluding formal schooling) that parents use to supplement their own care of children. Employed mothers were surveyed regarding the primary supplemental care arrangements used for the most hours per week by their youngest child excluding school or kindergarten attendance.

Maryland

Demographics

Definitions

The results indicate that 66% of the employed mothers surveyed used no supplemental care, or utilized care by relatives, by caregivers in the child's own home, or other arrangements. Family child care homes or child care centers were used as the primary supplemental care arrangement by the remaining 34%. The mother's utilization of out-of-home care varied with the age of the child, with 42% of children under 3 years of age, 60% of children ages 3-4 years, and 21% of children 5-12 years placed in these settings for supplemental care.

Nursery Schools: An instructional program approved or exempted by the Maryland State Department of Education for children who are two through four years old. The maximum length of the program is 6 hours per day, however most operate only a few hours per day and may meet only two or three times per week for a nine month period.

Owner Costs with Mortgage (Selected Monthly): The sum of payments for mortgages, deeds of trust, contracts to purchase, or similar debts on the property; real estate taxes; fire hazard, and flood insurance on the property; utilities; and fuels. It also includes, where appropriate, the monthly condominium fees or mobile home costs. A housing unit is owner-occupied if the owner or co-owner lives in the unit even if it is mortgaged or not fully paid for. (U.S. Bureau of the Census)

Part Day: A program regulated by OCC with an educational focus for children one or two years before entering kindergarten. These programs are usually 2-3 hrs/ day, 2-3 days/week, nine months/year.

Pre-Kindergarten: These are publicly funded prekindergarten programs for eligible 4-year-old children administered by local boards of education or qualified vendors. The programs have the overall goal of providing learning experiences to help children develop and maintain school readiness skills necessary for successful school performance. Local school systems shall enroll all 4-year-old applicants from economically disadvantaged or homeless families.

Poverty Level: The poverty guideline for a family of four persons was \$23,550 in 2013. (U.S. Department of Health and Human Services, JAN 2013)

Renter Occupied Gross Monthly Rent: Monthly contract rent plus the estimated average monthly cost of utilities and fuels, if these are paid by the renter. All occupied housing units which are not owner-occupied, whether they are rented for cash rent or occupied without payment of cash rent, are classified as renter-occupied. (U.S. Bureau of the Census) **Unemployment Rate:** Civilians 16 years old and over are classified unemployed if they (1) were neither "at work" nor "with a job but not at work"during the reference week, and (2) were looking for work during the last four weeks, and (3) were available to accept a job. Also included were civilians who did not work at all during the reference week and were waiting to be called back to a job from which they had been laid off. (U.S. Bureau of the Census)

Youth Camps (Licensed): A day camp, residential camp, travel camp, or trip camp licensed by the Department of Health and Mental Hygiene.

The Maryland Child Care Resource Network is a public/ private partnership designed to expand and improve child care delivery in Maryland. Maryland Family Network manages the Network and operates as its Statewide Coordinating Entity. Funding for this publication was made available by Maryland Family Network, the Maryland State Department of Education, and Maryland's business community.

For more information regarding the Child Care Demographic Reports, contact:

Maryland Family Network

1001 Eastern Avenue, 2nd Floor Baltimore, Maryland 21202 410.659.7701 tel 410.659.7701 fax 410.783.0814 www.marylandfamilynetwork.org

This publication was produced as a work for hire for the benefit of, and with funds from, the Maryland State Department of Education.

©2014 Maryland State Department of Education ©2014 Maryland Family Network





